

Air Compressors for Dry Pipe Sprinkler Systems



- Oil Less Piston Compressor
- UL Listed Pressure Switch
- ASME Coded Tank
- Bubble tight air check valve
- Permanently lubricated bearings
- Customized Motor Windings

- This tank mounted air compressor is specifically designed to fill systems to 40 PSI in 30 minutes per NFPA 13
 - Integrated Air Intake Filters
 - Fully automatic, direct drive
 - Max Pressure: 60 PSI
 - Pre-wired and Pre-tested
 - 30" Stainless Steel Flex Hose
 - Vibration Isolation Pads



System	Model	Average	Motor	Recommended	Dimensions			Tank Size	Weight
Capacity*	Number	CFM**	HP	Wire Size +	L	w	н	(gal.)	(lbs)
365 gal.	OL36550BCT	4.43	1/2	12	34"	15"	24"	10	82
430 gal.	OL43075BCT	5.21	3/4	12	34"	15"	24"	10	88
615 gal.	OL615100BCT	7.46	1	12	34"	15"	25"	10	93
915 gal.	OL915150BCT	11.10	1 1/2	12	38"	16"	28"	20	128
1225 gal.	OL1225200BCT	14.85	2	10	38"	16"	28"	20	141

Accessories:



Air Maintenance Device - *Part # AMD-1* The AMD-1 is **required** for supplying air to a dry pipe system when using a tank mounted unit. The AMD-1 regulates the volume of air being delivered to the system.

Motor Line Starters - Thermal Overload Protection

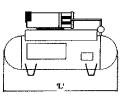
	Three Phase						
	208/230V	208/230V 460V		Model			
Maximum	1 1/2 HP	2 HP	00	MG00B			
HP	3 HP	5 HP	0	MGX0B			
	7 1/2 HP	10 HP	1	MG01B			

When Ordering a Motor Starter you <u>must</u> specify HP, Voltage and Phase that is supplied to the motor.

Notes:

- $\star~$ System Capacity based on 70°F system temperature.
- ** Average CFM is the average free air delivery from 0 to 40 PSIG
- + Recommended Wire Sizes based on 100ft run. consult factory for longer or shorter runs.

VOLTAGE - All Units 208-230 or 460 Volt





MARNING: Cancer and Reproductive Harm - <u>www.p65warnings.ca.gov</u>

www.generalairproducts.com

1-800-345-8207



OLT Plus Series - Three Phase Tank Mounted Fire Protection Air Compressor Electrical Cut Sheet



This tank mounted air compressor is specifically designed to fill systems to 40 PSI in 30 minutes per NFPA 13



Model	Nominal HP	Factory Wired Voltage	Amperage (amps)			Recommended Wire Size Based on Run Length (gage)			
Number			Voltage	FLA	Start Up	25 FT	50 FT	100 FT	
	1/2	460	208	4.0 4.2 2.1	28 29.4 14.7	12	12	10	
OL36550BCT			230			12	12	10	
			460			12	12	12	
		460	208	3.7 4.0	25.9 28 21	12	12	10	
OL43075BCT	3/4		230			12	12	10	
			460	3.0		12	12	12	
			208	4.5 4.4 2.2	31.5 30.8 15.4	12	12	10	
OL615100BCT	1	460	230			12	12	10	
			460			12	12	12	
		460	208	5.8 6.4 3.2	40.6	12	12	8	
OL915150BCT	1 1/2		230		44.8	12	12	8	
			460		22.4	12	12	12	
	2	460	208	9.2 9.2 4.6	64.4	12	10	6	
OL1225200BCT			230		64.4	12	10	8	
			460		32.2	12	12	12	

Note:

Wire sizes are based on maintaining 90% of the nominal voltage at starting amps. Starting amps are assumed to be 6 times the SFA.

Warning:

Failure to consult with a licensed electrical professional can result in serious personal injury or death. Disconnect all power before servicing. Undersized wire between the motor and the power source will limit the starting and load carrying abilities of the motor causing motor overheating and permanent damage to the motor. Wire sizes listed are recommendations only. Consult the National Electric Code (NEC) and any applicable local electrical safety codes. The NEC and GAP recommends a maximum voltage drop of 3%. Install motors and related equipment in accordance with the National Electrical Code (NEC) local electrical safety codes and practices. It is always the electrician's responsibility to determine and install a wire size that ensures motors can start and run well.



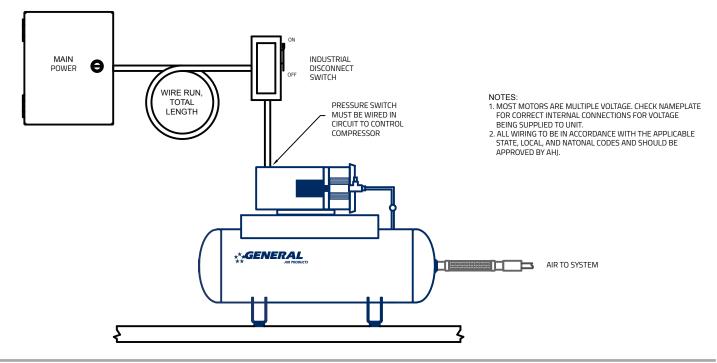
OLT Plus Series - Connection Diagram



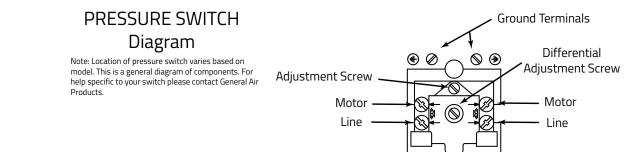
This tank mounted air compressor is specifically designed to fill systems to 40 PSI in 30 minutes per NFPA 13



System Layout



Pressure Switch Connection



Warning:

Failure to consult with a licensed electrical professional can result in serious personal injury or death. Disconnect all power before servicing. Undersized wire between the motor and the power source will limit the starting and load carrying abilities of the motor causing motor overheating and permanent damage to the motor. Wire sizes listed are recommendations only. Consult the National Electric Code (NEC) and any applicable local electrical safety codes. The NEC and GAP recommends a maximum voltage drop of 3%. Install motors and related equipment in accordance with the National Electrical Code (NEC) local electrical safety codes and practices. It is always the electrician's responsibility to determine and install a wire size that ensures motors can start and run well.